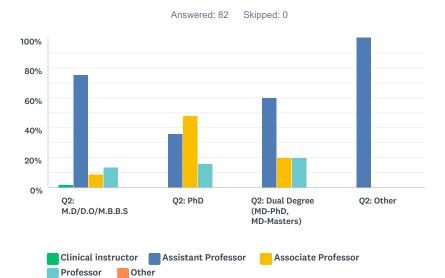

Q1 What is your Academic Rank?



| | CLINICAL INSTRUCTOR | ASSISTANT PROFESSOR | ASSOCIATE PROFESSOR | PROFESSOR | OTHER | TOTAL |
|--------------------------------------|---------------------|------------------------|------------------------|-------------|-------|--------------|
| Q2: M.D/D.O/M.B.B.S | 2.22% 1 | 75.56% 34 | 8.89% 4 | 13.33% 6 | 0.00% | 54.88% 45 |
| Q2: PhD | 0.00% | 36.00% 9 | 48.00% 12 | 16.00% 4 | 0.00% | 30.49% 25 |
| Q2: Dual Degree (MD-PhD, MD-Masters) | 0.00% | 60.00% 6 | 20.00% | 20.00% | 0.00% | 12.20% 10 |
| Q2: Other | 0.00% | 100.00% 2 | 0.00% | 0.00% | 0.00% | 2.44% |
| Total Respondents | 1 | 51 | 18 | 12 | 0 | 82 |

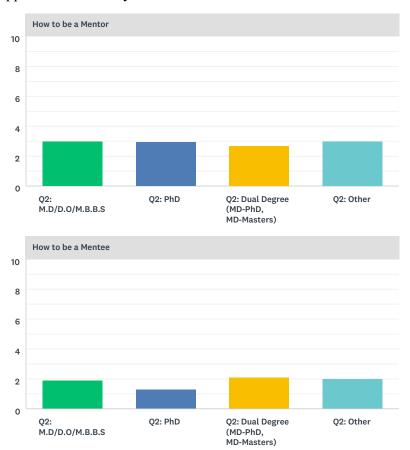
Q2 What is your degree?



| | M.D/D.O/M.B.B.S | PHD | DUAL DEGREE (MD-PHD, MD-MASTERS) | OTHER | TOTAL |
|--------------------------------------|-----------------|---------|----------------------------------|---------|--------|
| Q2: M.D/D.O/M.B.B.S | 100.00% | 0.00% | 0.00% | 0.00% | 54.88% |
| | 45 | 0 | 0 | 0 | 45 |
| Q2: PhD | 0.00% | 100.00% | 0.00% | 0.00% | 30.49% |
| | 0 | 25 | 0 | 0 | 25 |
| Q2: Dual Degree (MD-PhD, MD-Masters) | 0.00% | 0.00% | 100.00% | 0.00% | 12.20% |
| | 0 | 0 | 10 | 0 | 10 |
| Q2: Other | 0.00% | 0.00% | 0.00% | 100.00% | 2.44% |
| | 0 | 0 | 0 | 2 | 2 |
| Total Respondents | 45 | 25 | 10 | 2 | 82 |

Q3 Which Professional Advancement Topics interest you the most? (1 = most interested; 5 = least interested)





| Negotiation | | | | | | | |
|--------------------------------------|--------------|--------------|--------------|-------------|-------------|--------------|-------|
| | 1 | 2 | 3 | 4 | 5 | TOTAL | SCORE |
| Q2: M.D/D.O/M.B.B.S | 30.23% 13 | 25.58% 11 | 11.63% 5 | 13.95% 6 | 18.60% 8 | 52.44% 43 | 3.3 |
| Q2: PhD | 47.83% 11 | 39.13% 9 | 13.04% 3 | 0.00% | 0.00% | 28.05% 23 | 4.3 |
| Q2: Dual Degree (MD-PhD, MD-Masters) | 30.00% 3 | 20.00% | 30.00% 3 | 10.00% 1 | 10.00% 1 | 12.20% 10 | 3.5 |
| Q2: Other | 50.00% 1 | 50.00% 1 | 0.00% | 0.00% | 0.00% | 2.44% | 4.5 |
| Visibility Skill Developement | | | | | | | |
| | 1 | 2 | 3 | 4 | 5 | TOTAL | SCORE |
| Q2: M.D/D.O/M.B.B.S | 25.00% 11 | 36.36% 16 | 20.45% 9 | 13.64% 6 | 4.55% 2 | 53.66% 44 | 3.6 |
| Q2: PhD | 33.33% 8 | 20.83% 5 | 16.67% 4 | 29.17% 7 | 0.00% | 29.27% 24 | 3.5 |
| Q2: Dual Degree (MD-PhD, MD-Masters) | 30.00% 3 | 20.00% | 30.00% 3 | 20.00% | 0.00% | 12.20% 10 | 3.6 |
| Q2: Other | 0.00% | 0.00% | 50.00% 1 | 50.00% 1 | 0.00% | 2.44% | 2.5 |
| Transitioning to a New Role | | | | | | | |
| | 1 | 2 | 3 | 4 | 5 | TOTAL | SCORE |
| Q2: M.D/D.O/M.B.B.S | 16.67% 7 | 11.90% 5 | 40.48% 17 | 16.67% 7 | 14.29% 6 | 51.22% 42 | 3.0 |
| Q2: PhD | 8.33% 2 | 25.00% 6 | 41.67% 10 | 20.83% 5 | 4.17% 1 | 29.27% 24 | 3.1 |
| Q2: Dual Degree (MD-PhD, MD-Masters) | 10.00% 1 | 30.00% | 30.00% 3 | 20.00% | 10.00% 1 | 12.20% 10 | 3.1 |
| Q2: Other | 50.00% | 0.00% | 0.00% | 0.00% | 50.00% | 2.44% | 3.0 |

| How to be a Mentor | | | | | | | |
|--------------------------------------|-------------|-------------|-------------|--------------|--------------|--------------|-------|
| | 1 | 2 | 3 | 4 | 5 | TOTAL | SCORE |
| Q2: M.D/D.O/M.B.B.S | 20.93% 9 | 16.28% 7 | 11.63% 5 | 41.86% 18 | 9.30% 4 | 52.44% 43 | 2.98 |
| Q2: PhD | 12.00% 3 | 16.00% 4 | 28.00% 7 | 44.00% 11 | 0.00% | 30.49% 25 | 2.96 |
| Q2: Dual Degree (MD-PhD, MD-Masters) | 10.00% 1 | 30.00% | 0.00% | 40.00% 4 | 20.00% | 12.20% 10 | 2.70 |
| Q2: Other | 0.00% | 50.00% 1 | 0.00% | 50.00% 1 | 0.00% | 2.44% | 3.00 |
| How to be a Mentee | | | | | | | |
| | 1 | 2 | 3 | 4 | 5 | TOTAL | SCORE |
| Q2: M.D/D.O/M.B.B.S | 4.65% 2 | 6.98% 3 | 18.60% 8 | 13.95% 6 | 55.81% 24 | 52.44% 43 | 1.91 |
| Q2: PhD | 4.17% 1 | 0.00% | 4.17% 1 | 4.17% 1 | 87.50% 21 | 29.27% 24 | 1.29 |
| Q2: Dual Degree (MD-PhD, MD-Masters) | 20.00% | 0.00% | 10.00% 1 | 10.00% 1 | 60.00% 6 | 12.20% 10 | 2.10 |
| Q2: Other | 0.00% | 0.00% | 50.00% 1 | 0.00% | 50.00% 1 | 2.44% 2 | 2.00 |

Q4 Which Personal Growth Topics interest you the most? (1 = most interested; 5 = least interested)



0

Q2: M.D/D.O/M.B.B.S



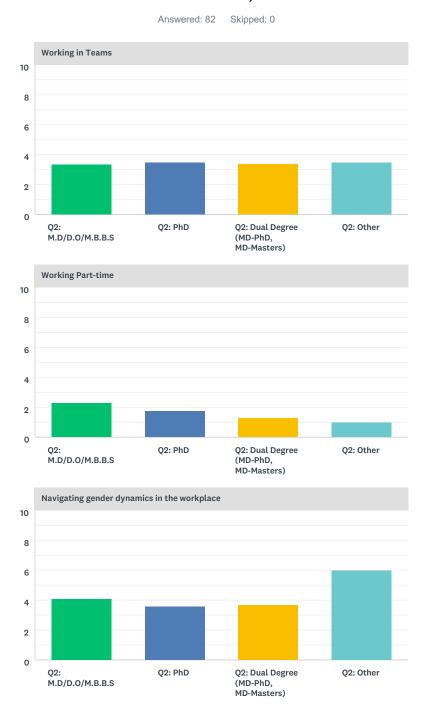
Q2: PhD

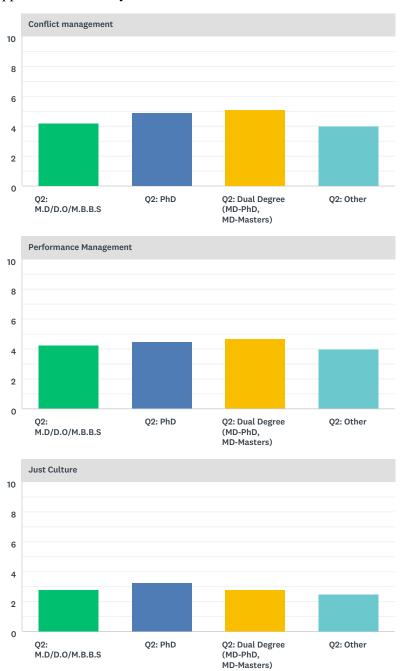
Q2: Dual Degree (MD-PhD, MD-Masters) Q2: Other

| Unconscious Bias | | | | | | | |
|--------------------------------------|--------------|--------------|-------------|--------------|--------------|--------------|-------|
| | 1 | 2 | 3 | 4 | 5 | TOTAL | SCORE |
| Q2: M.D/D.O/M.B.B.S | 7.14% 3 | 9.52% 4 | 9.52% 4 | 38.10% 16 | 35.71% 15 | 51.22% 42 | 2.14 |
| Q2: PhD | 8.33% 2 | 12.50% 3 | 20.83% 5 | 25.00% 6 | 33.33% 8 | 29.27% 24 | 2.3 |
| Q2: Dual Degree (MD-PhD, MD-Masters) | 10.00% 1 | 10.00% 1 | 30.00% 3 | 40.00% 4 | 10.00% 1 | 12.20% 10 | 2.7 |
| Q2: Other | 50.00% 1 | 50.00% 1 | 0.00% | 0.00% | 0.00% | 2.44% 2 | 4.5 |
| Time Managment | | | | | | | |
| | 1 | 2 | 3 | 4 | 5 | TOTAL | SCORE |
| Q2: M.D/D.O/M.B.B.S | 27.27% 12 | 29.55% 13 | 13.64% 6 | 11.36% 5 | 18.18% 8 | 53.66% 44 | 3.3 |
| Q2: PhD | 26.09% 6 | 21.74% 5 | 8.70% 2 | 26.09% 6 | 17.39% 4 | 28.05% 23 | 3.1 |
| Q2: Dual Degree (MD-PhD, MD-Masters) | 40.00% 4 | 0.00% | 20.00% | 30.00% 3 | 10.00% 1 | 12.20% 10 | 3.3 |
| Q2: Other | 0.00% | 0.00% | 0.00% | 0.00% | 100.00% 2 | 2.44% 2 | 1.0 |
| Wellness/ Work-life balance | | | | | | | |
| | 1 | 2 | 3 | 4 | 5 | TOTAL | SCORE |
| Q2: M.D/D.O/M.B.B.S | 40.91% 18 | 20.45% 9 | 20.45% 9 | 13.64% 6 | 4.55% 2 | 53.66% 44 | 3.8 |
| Q2: PhD | 12.50% 3 | 29.17% 7 | 16.67% 4 | 20.83% 5 | 20.83% 5 | 29.27% 24 | 2.9 |
| Q2: Dual Degree (MD-PhD, MD-Masters) | 10.00% 1 | 20.00% | 0.00% | 20.00% | 50.00% 5 | 12.20% 10 | 2.2 |
| Q2: Other | 0.00% | 0.00% | 50.00% | 50.00% | 0.00% | 2.44% | 2.5 |

| Resiliency | | | | | | | |
|--------------------------------------|-------------|-------------|--------------|--------------|--------------|--------------|-------|
| | 1 | 2 | 3 | 4 | 5 | TOTAL | SCORE |
| Q2: M.D/D.O/M.B.B.S | 13.95% 6 | 20.93% 9 | 37.21% 16 | 16.28% 7 | 11.63% 5 | 52.44% 43 | 3.09 |
| Q2: PhD | 37.50% 9 | 25.00% 6 | 20.83% 5 | 12.50% 3 | 4.17% 1 | 29.27% 24 | 3.79 |
| Q2: Dual Degree (MD-PhD, MD-Masters) | 10.00% 1 | 40.00% 4 | 30.00% 3 | 10.00% 1 | 10.00% 1 | 12.20% 10 | 3.30 |
| Q2: Other | 0.00% | 50.00% 1 | 50.00% 1 | 0.00% | 0.00% | 2.44% 2 | 3.50 |
| Emotional Intelligence | | | | | | | |
| | 1 | 2 | 3 | 4 | 5 | TOTAL | SCORE |
| Q2: M.D/D.O/M.B.B.S | 6.67% 3 | 17.78% 8 | 22.22% 10 | 22.22% 10 | 31.11% 14 | 54.88% 45 | 2.47 |
| Q2: PhD | 20.00% 5 | 16.00% 4 | 32.00% 8 | 12.00% 3 | 20.00% 5 | 30.49% 25 | 3.04 |
| Q2: Dual Degree (MD-PhD, MD-Masters) | 30.00% 3 | 30.00% | 20.00% | 0.00% | 20.00% | 12.20% 10 | 3.50 |
| Q2: Other | 50.00% 1 | 0.00% | 0.00% | 50.00% 1 | 0.00% | 2.44% | 3.50 |

Q5 Which Professional Interaction Topics interest you? (1 = most interested; 5 = least interested)





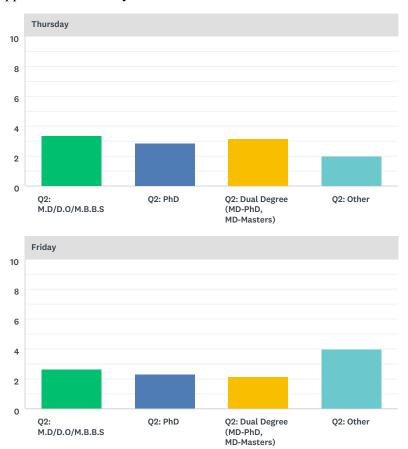
| Working in Teams | | | | | | | | |
|--------------------------------------|-------------|-------------|--------------|-------------|--------------|--------------|--------------|-------|
| | 1 | 2 | 3 | 4 | 5 | 6 | TOTAL | SCORE |
| Q2: M.D/D.O/M.B.B.S | 13.64% 6 | 9.09% 4 | 22.73% 10 | 18.18% 8 | 25.00% 11 | 11.36% 5 | 53.66% 44 | 3.34 |
| Q2: PhD | 9.52% 2 | 4.76% 1 | 33.33% 7 | 33.33% 7 | 14.29% 3 | 4.76% 1 | 25.61% 21 | 3.48 |
| Q2: Dual Degree (MD-PhD, MD-Masters) | 10.00% 1 | 0.00% | 30.00% 3 | 40.00% 4 | 20.00% | 0.00% | 12.20% 10 | 3.40 |
| Q2: Other | 0.00% | 50.00% 1 | 0.00% | 0.00% | 50.00% 1 | 0.00% | 2.44% 2 | 3.50 |
| Working Part-time | | | | | | | | |
| | 1 | 2 | 3 | 4 | 5 | 6 | TOTAL | SCORE |
| Q2: M.D/D.O/M.B.B.S | 4.76% 2 | 14.29% 6 | 7.14% 3 | 9.52% 4 | 9.52% 4 | 54.76% 23 | 51.22% 42 | 2.31 |
| Q2: PhD | 5.00% 1 | 0.00% | 0.00% | 10.00% | 30.00% 6 | 55.00% 11 | 24.39% 20 | 1.75 |

| SurveyMonkey |
|--------------|
|--------------|

| Q2: Dual Degree (MD-PhD, MD-Masters) | 0.00% | 0.00% | 0.00% | 10.00% 1 | 10.00% 1 | 80.00% 8 | 12.20% 10 | 1.30 |
|---|--------------|--------------|--------------|-------------|--------------|--------------|--------------|--------------|
| Q2: Other | 0.00% | 0.00% | 0.00% | 0.00% | 0.00% | 100.00% 2 | 2.44% 2 | 1.00 |
| Navigating gender dynamics in the workplace | | | | | | | | |
| | 1 | 2 | 3 | 4 | 5 | 6 | TOTAL | SCORE |
| Q2: M.D/D.O/M.B.B.S | 20.93% 9 | | 34.88% 15 | 20.93% 9 | 4.65% 2 | 4.65% 2 | 52.44% 43 | 4.12 |
| Q2: PhD | 13.64% 3 | | 18.18% 4 | 13.64% 3 | 18.18% 4 | 13.64% 3 | 26.83% 22 | 3.59 |
| Q2: Dual Degree (MD-PhD, MD-Masters) | 20.00% 2 | | 20.00% | 20.00% | 30.00% 3 | 0.00% | 12.20% 10 | 3.70 |
| Q2: Other | 100.00% 2 | | 0.00% | 0.00% | 0.00% | 0.00% | 2.44% 2 | 6.00 |
| Conflict management | | | | | | | | |
| | 1 | 2 | 3 | 4 | 5 | 6 | TOTAL | SCORE |
| Q2: M.D/D.O/M.B.B.S | 29.55% 13 | 25.00% 11 | 4.55% 2 | | 15.91% 7 | 4.55% 2 | 53.66% 44 | 4.18 |
| Q2: PhD | 37.50% 9 | 33.33% 8 | 12.50% 3 | 12.50% 3 | 4.17% 1 | 0.00% | 29.27% 24 | 4.88 |
| Q2: Dual Degree (MD-PhD, MD-Masters) | 50.00% 5 | 30.00% | 10.00% 1 | 0.00% | 10.00% 1 | 0.00% | 12.20% 10 | 5.10 |
| Q2: Other | 0.00% | 0.00% | 100.00% | | 0.00% | | 2.44% | 4.00 |
| Performance Management | | | | | | | | |
| | 1 | 2 | 3 | 4 | 5 | 6 | TOTAL | SCORE |
| Q2: M.D/D.O/M.B.B.S | 24.44% 11 | 31.11% 14 | | 13.33% 6 | 17.78% 8 | 2.22% 1 | 54.88% 45 | 4.24 |
| Q2: PhD | 26.09% 6 | 34.78% 8 | 13.04% 3 | 17.39% 4 | 8.70% 2 | 0.00% | 28.05% 23 | 4.52 |
| Q2: Dual Degree (MD-PhD, MD-Masters) | 10.00% 1 | 60.00% 6 | | 10.00% 1 | 0.00% | 0.00% | 12.20% 10 | 4.70 |
| Q2: Other | 0.00% | 50.00% 1 | 0.00% | 50.00% 1 | 0.00% | 0.00% | 2.44% 2 | 4.00 |
| Just Culture | | | | | | | | |
| | 1 | 2 | 3 | 4 | 5 | 6 | TOTAL | SCORE |
| Q2: M.D/D.O/M.B.B.S | 6.98% | 4.65% 2 | 20.93% 9 | 18.60% 8 | 27.91% 12 | 20.93% 9 | 52.44% 43 | 2.81 |
| | | | | | | | | |
| Q2: PhD | 12.50% | 12.50% 3 | 25.00% 6 | 8.33% 2 | 20.83% 5 | 20.83% 5 | 29.27% 24 | 3.25 |
| Q2: PhD Q2: Dual Degree (MD-PhD, MD-Masters) | | | | | | | | 3.25 2.80 |

Q6 What day of the week is best for you to be able to participate in activities? (1 = most interested; 5 = least interested)

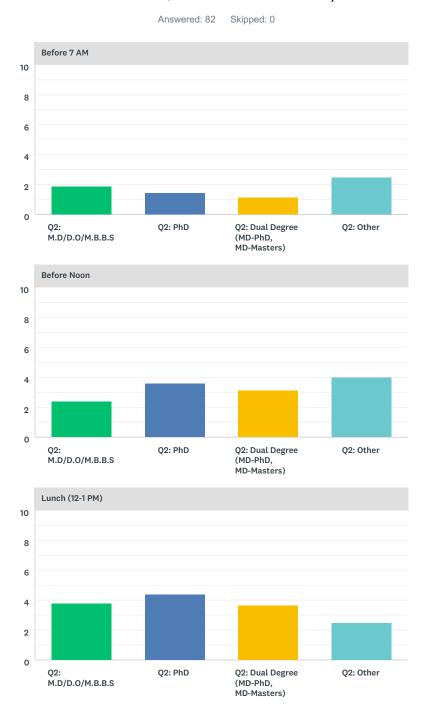


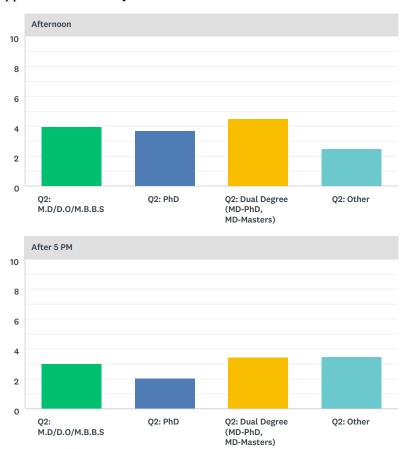


| Monday | | | | | | | |
|--------------------------------------|--------------|-------------|--------------|-------------|--------------|--------------|-------|
| | 1 | 2 | 3 | 4 | 5 | TOTAL | SCORE |
| Q2: M.D/D.O/M.B.B.S | 24.39% 10 | 7.32% 3 | 21.95% 9 | 12.20% 5 | 34.15% 14 | 50.62% 41 | 2.76 |
| Q2: PhD | 17.39% 4 | 21.74% 5 | 30.43% 7 | 13.04% 3 | 17.39% 4 | 28.40% 23 | 3.09 |
| Q2: Dual Degree (MD-PhD, MD-Masters) | 28.57% 2 | 28.57% 2 | 0.00% | 14.29% 1 | 28.57% 2 | 8.64% 7 | 3.14 |
| Q2: Other | 0.00% | 50.00% 1 | 0.00% | 0.00% | 50.00% 1 | 2.47% 2 | 2.5 |
| Tuesday | | | | | | | |
| | 1 | 2 | 3 | 4 | 5 | TOTAL | SCORE |
| Q2: M.D/D.O/M.B.B.S | 14.29% 6 | | 11.90% 5 | | 9.52% 4 | 51.85% 42 | 3.2 |
| Q2: PhD | 41.67% 10 | | 8.33% 2 | | 4.17% 1 | 29.63% 24 | 3.9 |
| Q2: Dual Degree (MD-PhD, MD-Masters) | 14.29% 1 | | 42.86% 3 | | 0.00% | 8.64% 7 | 3.4 |
| Q2: Other | 50.00% 1 | | 0.00% | | 0.00% | 2.47% 2 | 4.5 |
| Wednesday | | | | | | | |
| | 1 | 2 | 3 | 4 | 5 | TOTAL | SCORE |
| Q2: M.D/D.O/M.B.B.S | 25.00% 11 | 6.82% 3 | 27.27% 12 | 20.45% 9 | 20.45% 9 | 54.32% 44 | 2.9 |
| Q2: PhD | 17.39% 4 | 4.35% 1 | 30.43% 7 | 34.78% 8 | 13.04% 3 | 28.40% 23 | 2.7 |
| Q2: Dual Degree (MD-PhD, MD-Masters) | 50.00% 4 | 12.50% 1 | 37.50% 3 | 0.00% | 0.00% | 9.88% 8 | 4.1 |
| Q2: Other | 0.00% | 0.00% | 50.00% | 0.00% | 50.00% | 2.47% | 2.00 |

| Thursday | | | | | | | |
|--------------------------------------|--------------|--------------|-------------|--------------|--------------|--------------|-------|
| | 1 | 2 | 3 | 4 | 5 | TOTAL | SCORE |
| Q2: M.D/D.O/M.B.B.S | 23.81% 10 | 28.57% 12 | 19.05% 8 | 16.67% 7 | 11.90% 5 | 51.85% 42 | 3.36 |
| Q2: PhD | 12.50% 3 | 25.00% 6 | 16.67% 4 | 25.00% 6 | 20.83% 5 | 29.63% 24 | 2.83 |
| Q2: Dual Degree (MD-PhD, MD-Masters) | 25.00% 2 | 25.00% 2 | 0.00% | 37.50% 3 | 12.50% 1 | 9.88% 8 | 3.13 |
| Q2: Other | 0.00% 0 | 0.00% | 0.00% | 100.00% 2 | 0.00% | 2.47% 2 | 2.00 |
| Friday | | | | | | | |
| | 1 | 2 | 3 | 4 | 5 | TOTAL | SCORE |
| Q2: M.D/D.O/M.B.B.S | 12.20% 5 | 17.07% 7 | 19.51% 8 | 24.39% 10 | 26.83% 11 | 50.62% 41 | 2.63 |
| Q2: PhD | 13.04% 3 | 13.04% 3 | 13.04% 3 | 13.04% 3 | 47.83% 11 | 28.40% 23 | 2.30 |
| Q2: Dual Degree (MD-PhD, MD-Masters) | 14.29% 1 | 0.00% | 14.29% 1 | 28.57% 2 | 42.86% 3 | 8.64% 7 | 2.14 |
| Q2: Other | 50.00% | 0.00% | 50.00% 1 | 0.00% | 0.00% | 2.47% | 4.00 |

Q7 What time of day is the best for you to be able to participate in activities? (1 = most interested; 5 = least interested)

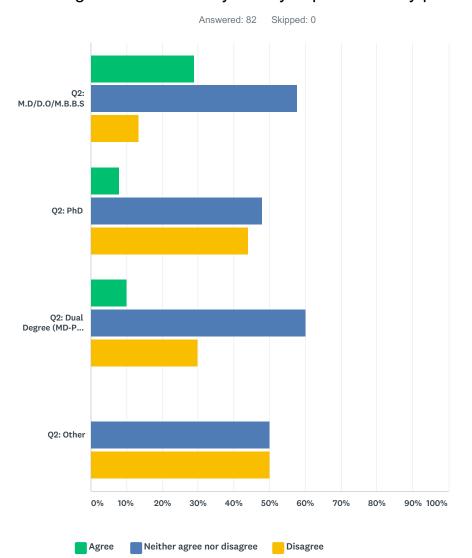




| Before 7 AM | | | | | | | |
|--------------------------------------|--------------|--------------|--------------|-----------------|--------------|--------------|-------|
| | 1 | 2 | 3 | 4 | 5 | TOTAL | SCORE |
| Q2: M.D/D.O/M.B.B.S | 6.98% | 9.30% 4 | 4.65% 2 | 23.26% 10 | 55.81% 24 | 52.44% 43 | 1.88 |
| Q2: PhD | 5.26% 1 | 0.00% | 0.00% | 26.32% 5 | 68.42% 13 | 23.17% 19 | 1.47 |
| Q2: Dual Degree (MD-PhD, MD-Masters) | 0.00% | 0.00% | 0.00% | 16.67% 1 | 83.33% 5 | 7.32% 6 | 1.17 |
| Q2: Other | 0.00% | 50.00% 1 | 0.00% | 0.00% | 50.00% 1 | 2.44% 2 | 2.50 |
| Before Noon | | | | | | | |
| | 1 | 2 | 3 | 4 | 5 | TOTAL | SCORE |
| Q2: M.D/D.O/M.B.B.S | 7.14% 3 | 4.76% 2 | 35.71% 15 | 26.19% 11 | 26.19% 11 | 51.22% 42 | 2.40 |
| Q2: PhD | 22.73% 5 | 36.36% 8 | 22.73% 5 | 13.64% 3 | 4.55% 1 | 26.83% 22 | 3.59 |
| Q2: Dual Degree (MD-PhD, MD-Masters) | 25.00% 2 | 12.50% 1 | 25.00% 2 | 25.00% 2 | 12.50% 1 | 9.76% 8 | 3.13 |
| Q2: Other | 50.00% 1 | 0.00% | 50.00% 1 | 0.00% | 0.00% | 2.44% | 4.00 |
| Lunch (12-1 PM) | | | | | | | |
| | 1 | 2 | 3 | 4 | 5 | TOTAL | SCORE |
| Q2: M.D/D.O/M.B.B.S | 35.00% 14 | 30.00% 12 | 17.50% | 5 15.00% 7 6 | | 48.78% 40 | 3.80 |
| Q2: PhD | 58.33% 14 | 25.00% 6 | 12.50% | 4.17% 3 1 | | 29.27% 24 | 4.38 |
| Q2: Dual Degree (MD-PhD, MD-Masters) | 12.50% 1 | 37.50% 3 | 50.00% | 0.00% 4 0 | | 9.76% 8 | 3.63 |
| Q2: Other | 0.00% | 0.00% | 50.00% | | | 2.44% | 2.50 |

| Afternoon | | | | | | | |
|--------------------------------------|--------------|--------------|--------------|--------------|-------------|--------------|-------|
| | 1 | 2 | 3 | 4 | 5 | TOTAL | SCORE |
| Q2: M.D/D.O/M.B.B.S | 28.57% 12 | 45.24% 19 | 19.05% 8 | 4.76% 2 | 2.38% 1 | 51.22% 42 | 3.93 |
| Q2: PhD | 20.83% 5 | 33.33% 8 | 41.67% 10 | 4.17% 1 | 0.00% | 29.27% 24 | 3.71 |
| Q2: Dual Degree (MD-PhD, MD-Masters) | 62.50% 5 | 25.00% 2 | 12.50% 1 | 0.00% | 0.00% | 9.76% 8 | 4.50 |
| Q2: Other | 0.00% | 50.00% 1 | 0.00% | 0.00% | 50.00% 1 | 2.44% 2 | 2.50 |
| After 5 PM | | | | | | | |
| | 1 | 2 | 3 | 4 | 5 | TOTAL | SCORE |
| Q2: M.D/D.O/M.B.B.S | 25.58% 11 | 9.30% 4 | 20.93% 9 | 30.23% 13 | 13.95% 6 | 52.44% 43 | 3.02 |
| Q2: PhD | 0.00% | 5.00% 1 | 20.00% | 50.00% 10 | 25.00% 5 | 24.39% 20 | 2.05 |
| Q2: Dual Degree (MD-PhD, MD-Masters) | 28.57% 2 | 28.57% 2 | 0.00% | 42.86% 3 | 0.00% | 8.54% 7 | 3.43 |
| Q2: Other | 50.00% 1 | 0.00% | 0.00% | 50.00% 1 | 0.00% | 2.44% | 3.50 |

Q8 Providing food at an activity is very important to my participation.



| | AGREE | NEITHER AGREE NOR DISAGREE | | DISAGREE | TOTAL |
|--------------------------------------|--------|----------------------------|--------|----------|--------|
| Q2: M.D/D.O/M.B.B.S | 28.89% | | 57.78% | 13.33% | 54.88% |
| | 13 | | 26 | 6 | 45 |
| Q2: PhD | 8.00% | | 48.00% | 44.00% | 30.49% |
| | 2 | | 12 | 11 | 25 |
| Q2: Dual Degree (MD-PhD, MD-Masters) | 10.00% | | 60.00% | 30.00% | 12.20% |
| | 1 | | 6 | 3 | 10 |
| Q2: Other | 0.00% | | 50.00% | 50.00% | 2.44% |
| | 0 | | 1 | 1 | 2 |
| Total Respondents | 16 | 45 | | 21 | 82 |

Q9 Please list any additional topics of interest.

Answered: 35 Skipped: 47

| | PLEASE LIST ANY ADDITIONAL TOPICS OF INTEREST. | TOTAL |
|--------------------------------------|--|--------------|
| Q2: M.D/D.O/M.B.B.S | 100.00% 19 | 54.29% 19 |
| Q2: PhD | 100.00% 9 | 25.71% 9 |
| Q2: Dual Degree (MD-PhD, MD-Masters) | 100.00% 6 | 17.14% 6 |
| Q2: Other | 100.00% 1 | 2.86% |
| Total Respondents | 35 | 35 |

Q10 Please suggest speakers of interest.

Answered: 26 Skipped: 56

| | PLEASE SUGGEST SPEAKERS OF INTEREST. | TOTAL |
|--------------------------------------|--------------------------------------|--------------|
| Q2: M.D/D.O/M.B.B.S | 100.00% 15 | 57.69% 15 |
| Q2: PhD | 100.00% 4 | 15.38% 4 |
| Q2: Dual Degree (MD-PhD, MD-Masters) | 100.00% 6 | 23.08% |
| Q2: Other | 100.00% 1 | 3.85% 1 |
| Total Respondents | 26 | 26 |

Q11 The current Working Groups include: Equity and Diversity Working GroupPromotion and Advancement Working GroupWork-Life Balance and Wellness Working GroupCareer Stage Working GroupPlease suggest any other Working Groups.

Answered: 25 Skipped: 57

| | THE CURRENT WORKING GROUPS INCLUDE:EQUITY AND DIVERSITY WORKING GROUPPROMOTION AND ADVANCEMENT WORKING GROUPWORK-LIFE BALANCE AND WELLNESS WORKING GROUPCAREER STAGE WORKING GROUPPLEASE SUGGEST ANY OTHER WORKING GROUPS. | TOTAL |
|---|--|--------------|
| Q2: M.D/D.O/M.B.B.S | 100.00% 14 | 56.00% 14 |
| Q2: PhD | 100.00% 5 | 20.00% 5 |
| Q2: Dual Degree (MD-PhD, MD- Masters) | 100.00% 5 | 20.00% |
| Q2: Other | 100.00% 1 | 4.00% 1 |
| Total Respondents | 25 | 25 |